



## **Unit Components**



#### Step 1 Get Ready

A colorful illustration at the beginning of every chapter helps students understand the writing topic in a fun, clear way. Students are immediately introduced to the type of writing and the writer's purpose.

#### Step 2 Vocabulary

Students learn key vocabulary words with pictures and practice them through various types of exercises.

#### Step 3 Model 1

#### **Model Text 1**

A model text introduces the writing genre of the lesson with examples ranging from short essays and video scripts to diary entries and blog posts.

#### Comprehension

Students' understanding of the model text is checked through *Yes/No* questions.

#### **Graphic Organizer**

The graphic organizer helps students arrange and order the information provided in the model text.

#### Step 4 Model 2

#### **Graphic Organizer**

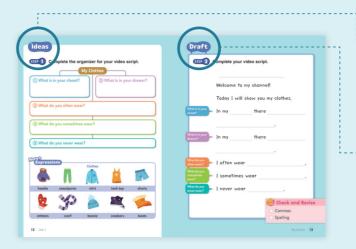
Students complete the graphic organizer by choosing from different expressions before rewriting the model text in the following step.

#### **Model Text 2**

By completing a modified version of the model text, students are exposed to additional examples and familiarize themselves with grammar naturally.

#### **Step 5** Sentence Practice

Students practice the target sentence structures that they will use to write about the given topic. Different activities allow students to practice using the sentence structures from the model text on their own.



#### Step 6 Ideas

Students complete the graphic organizer to develop and organize their own ideas. Additional expressions are provided with images to help students personalize their writing.

#### Step7 Draft

Students complete their first draft by following a paragraph guide based on the structure from the Ideas page.





#### Step 8

#### **Peer Check**

A peer checklist is provided to encourage students to find and correct mistakes in capitalization, punctuation, and spelling in their classmates' writing.

#### **Revise & Edit**

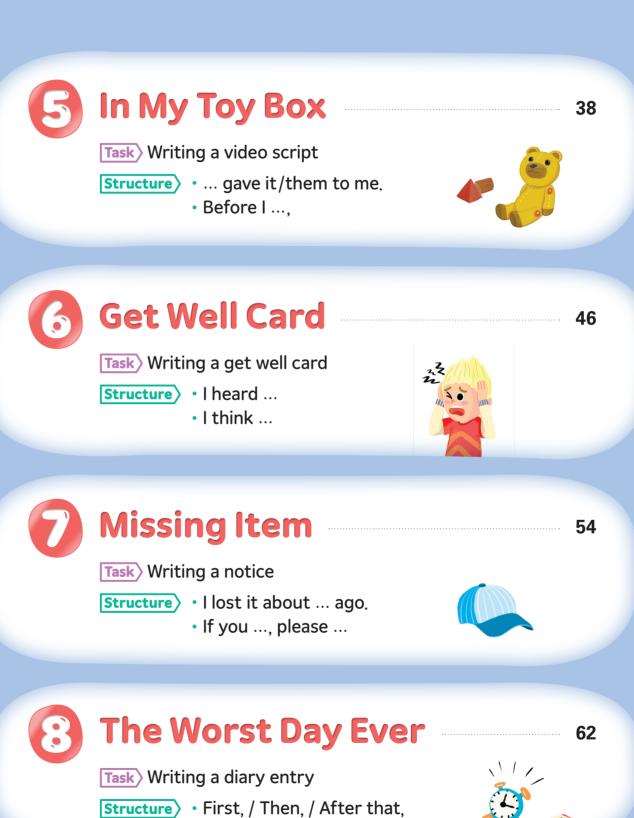
Students make changes to improve their writing based on the feedback they receive.

#### Step 9 Final Draft

Students neatly write their final drafts and share them with the class.

# Contents

1	My Clothes  Task Writing a video script  Structure • often / sometimes / never	·· 6
2	Beautiful Music  Task Writing a description  Structure • is playing • is wearing	14
3	My Birthday  Task Writing a short essay  Structure • in (month) • on (date)	22
4	Game Characters  Task Writing a short essay  Structure • is bigger than • is smaller than	30





**Get Ready** 

Look at the picture. Then ask and answer. Which clothes do you have?



## Where are they? Find and circle.



I often wear the jacket and the skirt.

## Vocabulary



Look and trace.













## Cross out and write.



T-shiert





dtress



pamnts





STEP 1

Read about Hanna's clothes.

### My Clothes

Welcome to my channel!

Today I will show you my clothes.

In my closet, there is a jacket and a T-shirt.

In my drawer, there are pants and a skirt.

I often wear the jacket and the skirt.

I sometimes wear the T-shirt and the pants.

I never wear dresses.



## STEP 2 Circle Yes or No.

1 Hanna has a jacket.

Yes No

2 There is a T-shirt in Hanna's drawer.

Yes No

3 Hanna sometimes wears dresses.

No

STEP 3 Complete the organizer.

My Clothes

① What is in your closet?

In my closet, there is \_

② What is in your drawer?

In my drawer, there are

3 What do you often wear?

I often wear \_\_\_\_\_\_.

4 What do you sometimes wear?

I sometimes wear

**5** What do you never wear? I never wear

#### Comma

In my closet, there is a jacket and a T-shirt.

In my drawer, there are pants and a skirt.



# Model 2

STEP 1 Choose one (or two) for each question.

IVIY CI	othes					
<ul><li>What is in your closet?</li><li>a T-shirt and pants</li><li>a jacket and a dress</li></ul>	<ul><li>What is in your drawer?</li><li>a blouse and jeans</li><li>a vest and socks</li></ul>					
3 What do you often wear? (Choose two.) the pants  the blouse  the jacket  the socks						
What do you sometimes wear? (Choose two.)     the T-shirt						
(5) What do you never wear?	skirts sweaters					

My Clathan

STEP 2 Fill in the blanks.

# My Clothes Welcome to my channel! Today I will show you my clothes. In my closet, there is ① In my drawer, there is ② I often wear ③ I sometimes wear ④ I never wear ⑤ I never wear ⑤

## Sentence Practice

A Look and write.

## I often wear the jacket and the pants.



often / the blouse / the skirt

-



sometimes / the dress / the T-shirt



never / jeans / socks

**>** 



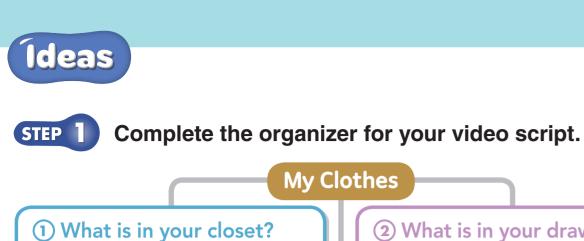
often / the sweater / the pants



sometimes / the T-shirt / the vest



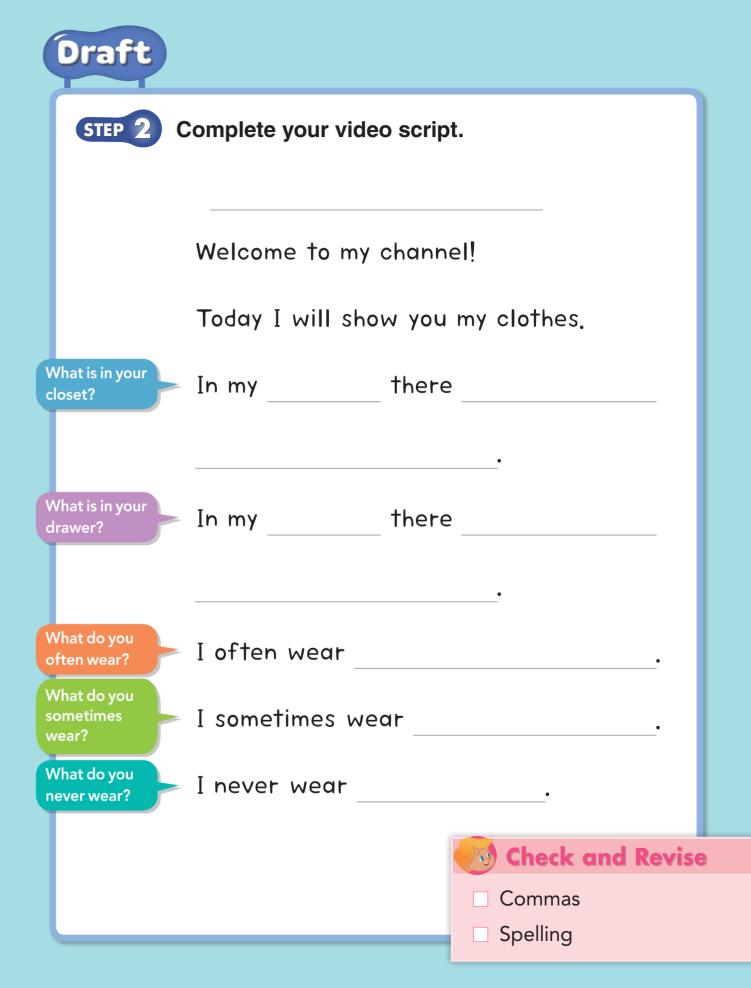
never / jackets / skirts



- 2 What is in your drawer?

- 3 What do you often wear?
- 4 What do you sometimes wear?
- **5** What do you never wear?









NE\_Build & Grow

1	My Clothes
	When you peer edit, call the COPS!
	Capitalization
	Beginning of sentences
	• I, names, titles
	<ul> <li>Months, days of the week</li> </ul>
	Overall Look
	<ul> <li>Letter spacing</li> </ul>
	<ul> <li>Neat handwriting</li> </ul>
	Complete sentences
	Punctuation
	• End of sentences: .?!
	• Commas:,
	<ul><li>Apostrophes: '</li></ul>
3	Spelling
	Sound it out
	Use a dictionary

# Revise & Edit

Rewrite y	our video script.
What is in your closet?	
What is in your drawer?	
What do you often wear?	
What do you sometimes wear?	
What do you never wear?	

Draft

Name \_
